# Spectrum aware routing in ad-hoc cognitive radio networks

George Mastorakis<sup>1</sup>, Athina Bourdena<sup>2</sup>, George Kormentzas<sup>2</sup>, Evangelos Pallis<sup>3</sup> <sup>1</sup>Technological Educational Institute of Crete, Department of Commerce and Marketing, Ierapetra, Crete, Greece

*Tel:* +302842089480, *Fax:* + 0302842089797, *Email:* gmastorakis@staff.teicrete.gr <sup>2</sup>University of the Aegean, Department of Information and Communication Systems Engineering, Samos, Greece

*Tel:* +302273082235, *Fax:* +302273082009, *Email: abourdena@icsd.aegean.gr*, gkorm@aegean.gr

<sup>3</sup>Technological Educational Institute of Crete, Department of Applied Informatics and Multimedia, Estavromenos, Heraklion, Crete, Greece Tel: +302810379828, Fax: +302810370311, Email: pallis@iit.demokritos.gr

**Abstract:** The paper discusses spectrum aware routing in an ad-hoc cognitive radio network architecture that exploits television white spaces, under the spectrum of commons regime. Vital part of this network architecture is a novel routing protocol that coordinates data flows and establishes optimum routing paths among secondary users with heterogeneous spectrum availability. Efficient protocol operation as a matter of maximum-possible routing paths establishments and minimum delays is obtained by a coordination mechanism that was implemented based on a simulation scenario. The validity of the proposed approach is verified via a number of experiments, under controlled simulation conditions and the performance of the proposed protocol is evaluated considering delay metrics.

Keywords: Cognitive Radio; TVWS; Routing protocols; Ad-hoc Networks.

# 1. Introduction

Cognitive Radio (CR) technology [1], [2], [3] is a promising solution for efficient spectrum usage and simplified deployment for new wireless applications. Cognitive radio networks are comprised of spectrum-agile devices, capable of changing their technical characteristics (operating spectrum, modulation, transmission power and communication technology) based on interactions with the surrounding spectral environment. They can sense a wide spectrum range, dynamically identify locally unused spectrum for data communications, and efficiently (i.e. through Radio Recourse Management algorithms [4]) access it. This capability also opens up the possibility of designing dynamic spectrum access strategies/policies with the purpose of opportunistically reusing under-utilised spectrum at local level. Such an example of under-utilised spectrum portions is the "television white spaces" (TVWS), which consist of VHF/UHF frequencies that are either released by the digital switchover process ("Spectrum Dividend"), or are completely unexploited (especially at local level) due to frequency planning issues and/or network design principles ("Interleaved Spectrum") [5]. Therefore, introduction of CR networks in TVWS currently represents a disruption to the "command-and-control" paradigm of TV/UHF spectrum management, and thus the exploitation of the CR technology is highly intertwined with the regulation models that would eventually be adopted.

These regulator models can be utilised by the current CR network architectures, which are categorized among the other to infrastructure-based (i.e. centralized) architectures, as well as to distributed (i.e. ad-hoc) ones. This classification depends on the frequency that the network topology changes. The "Real-time Secondary Spectrum Market - RTSSM" regime can be performed through an infrastructure-based architecture, where a spectrum manager is responsible to orchestrate a secondary market for spectrum leasing and spectrum auction between primary and secondary systems [4]. On the other hand, "Spectrum of Commons" regime is well-suited in distributed CR network architectures, where there is no spectrum manager to preside over the resource allocation. In this case, the communication between secondary users is opportunistic and is assured via sensing techniques.

The flexibility in the spectrum access phase by CR network infrastructures caused new challenges along with increased complexity in the design of communication protocols at different layers. More specifically, the design of effective routing protocols for ad-hoc CR networks is a major challenge in cognitive networking paradigm. Ad-hoc CR networks are characterized by completely self-configuring architectures [6], where routing is challenging and different from routing in a conventional wireless network. A key difference is that spectrum availability in an ad-hoc CR network highly depends on the primary users' presence, thus, it is difficult a Common Control Channel (CCC) to be used in order to establish and maintain a fixed routing path between secondary users.

In this context, this paper elaborates on the design, development and evaluation of a routing protocol for a TVWS based CR network, enabling for the efficient communication of secondary users that operate under the "Spectrum of Commons" regime. Following this introductory section, Section 2 elaborates on routing challenges in ad-hoc CR networks and the definition of the simulation scenario. Section 3 presents the design of a novel routing protocol that enables for the proper data transition across secondary users with different TVWS availability, while section 4 elaborates on the performance evaluation of the proposed research approach. Finally, section 5 concludes the paper by highlighting fields for future research.

## 2. Routing in ad-hoc CR networks operating on TVWS

The transmission of secondary users in an ad-hoc CR network is based on spectrum opportunity. Therefore, routing in such a network has to take into account the availability of spectrum in specific geographical locations at local level. Spectrum awareness, route quality and route maintenance issues have to be investigated for different routing schemes, in order to enable for the proper data delivery, across regions of heterogeneous spectrum availability, even when the network connectivity is intermittent or when an end-to-end path is temporarily unavailable. Figure 1 illustrates a use case scenario, where primary users operate on specific channels in three geographical areas (i.e. Area A, B and C in Figure 1). Secondary users in Figure 1 opportunistically operate by utilising the remaining available channels in each geographical area (i.e. TVWS in Figure 1) and exploiting sensing capabilities. It has to be noted here that a CCC does not exist between secondary users, which are located in neighbouring geographical areas (i.e. Area A, B and C in Figure 1). Therefore, secondary users that are located outside Areas A, B and C, may act as intermediate bridge nodes, able to switch among multiple channels, towards enabling for an ad-hoc connection between secondary users' pairs with different spectrum availability. In such a case, links on each path have to be established using different channels, according to the TVWS availability in a specific geographical area and time period. It has to be noted here that intermediate secondary exist more realistically in urban and sub-urban areas since the number of such bridge nodes is higher in these locations. On the other hand, dispersed locations include a lower number of intermediate nodes, increasing the probability for less availability of them in order to establish successful routing paths.

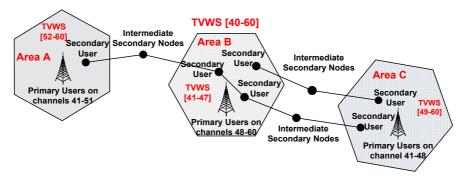


Figure 1: Routing across regions with heterogeneous TVWS availability

Taking into account the above use case scenario, spectrum awareness issue has to be investigated, regarding routing in such an ad-hoc CR network, where secondary users are prohibited to operate on spectrum bands occupied by primary users. The goal of routing in such networks is to provide persistent, high throughput communication by optimally selecting the appropriate path between secondary users. Thus, multi-hop connections must be set up between secondary users pairs with different spectrum availability and a new routing protocol has to be designed and adopted, enabling for route discovery capabilities, taking into account spectrum heterogeneity in different geographical locations. Route quality issues have also to be investigated since the actual topology of such multi-hop CR networks is highly influenced by primary users' behaviour, and classical ways of measuring/assessing the quality of end-to-end routes (nominal bandwidth, throughput, delay, energy efficiency and fairness) should be coupled with novel measures on path stability. Furthermore, route maintenance is a vital challenge in the above mentioned use case scenario. The unpredictable appearance of a primary user at a specific time period is possible to make a given channel unusable at local level, thus resulting in unpredictable route failures, which may require frequent path rerouting either in terms of nodes or used channels. In a general context, routing in a TVWS based ad-hoc CR network constitutes a rather important but yet unexplored problem, especially when a multi-hop network architecture is considered. The design of a new routing protocol is therefore required towards overcoming challenges defined above in order to establish and maintain optimal routing paths between secondary users with heterogeneous TVWS availability.

In this context, Figure 2 depicts a simulation scenario, where secondary users are scattered in three geographical areas (i.e. A, B and C in Figure 2) with different TVWS availability. Secondary users located in the first geographical area opportunistically operate using channels from 52 up to 60, while remaining channels are dedicated for usage by primary users. Also, secondary users located in the second and third geographical areas are able to transmit on channels 41-47 and 49-60, respectively. In this simulation scenario, secondary users located outside these areas, are able to operate on all the available channels (i.e. channels 40-60) and act as coordinator nodes (intermediate secondary nodes in Figure 2). These nodes are enhanced with a coordination mechanism that enables to determine routing paths between secondary users with different TVWS availability in areas A, B and C. Coordination nodes have sensing capability and are connected with a Geo-location database that includes TVWS availability for all geographical locations. The main purpose of the Geo-location database is to enable the protection of the primary users, located inside geographical areas A, B and C, from harmful interference caused by secondary users operating in TVWS. In order to enable for a sufficient protection, various parameters need to be specified that will allow for the protection process in conjunction with the overall anti-interference database design. The database specifications follow the current approach of unlicensed use of TVWS, addressed by regulators, such as FCC, OFCOM and CEPT. Besides the information on the primary users that the database holds, it also includes the Geo-location information per geographic pixel for a specific region and records of the secondary nodes that operate in the specific region. It has to be noted here that the secondary nodes located in geographical areas A, B, C, regularly update in real-time the geo-location database regarding the TVWS channels occupied by them, through the intermediate nodes (i.e. intermediate nodes communicate with Geo-location database in CCC 40, see Figure 2). Due to the vast amount of information that the database is expected to store, a hybrid approach for its topology design is required. Therefore, for efficiency and better performance, Geo-location database adapts a two level topology. The first level contains the regulator's controlled information, which includes the primary users' parameters. This information can be contained in one database that holds information per region inside a country. The second level of information holds the calculated geolocation information and the operating secondary nodes devices per specified region of control. This design also offers the flexibility of the deployment of more than one database for one region and thus allows competitive operation of database administrators.

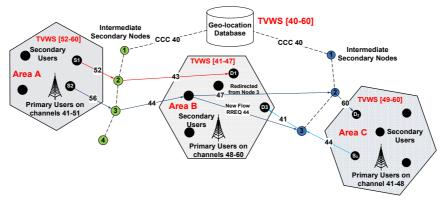


Figure 2: Simulation scenario of secondary users operating on heterogeneous TVWS

This simulation scenario includes three source secondary users (i.e. S1, S2 and S3 users in Figure 2) that wish to deliver data flows to corresponding destination secondary users (i.e. D1, D2 and D3 users in Figure 2) located in geographical areas with heterogeneous TVWS availability. The main challenge in such an ad-hoc CR network architecture is the spectrum heterogeneity of the available TVWS between neighbouring areas, prohibiting secondary users to communicate since there is no CCC. In such a case, coordination nodes will act as intermediate/bridge nodes between source and destination secondary users, coordinating data flows and deciding the most optimum routing path that has to be followed. According to the simulation scenario depicted in Figure 2, when secondary user S1 wishes to transmit data flows to secondary user D1, it firstly communicates with coordination node 2 on channel 52, which is in charge to route data flows to D1 by switching to channel 43. Additionally, secondary user S2 wishes, at the same time to transmit data flows to secondary user D2 (see Figure 2). In this case, coordinator node 3 located between geographical areas B and C is not able to process data flows from S2, since it serves at the same time data flows originated from secondary user S3 targeted to secondary user D3. In such a case, data flows are redirected to coordination node 2, which is then in charge to communicate with D2 on channel 60. It has to be noted here that all coordination nodes are connected to a TVWS Geo-location database, through a CCC (i.e. channel 40).

# 3. Design of a novel routing protocol

Towards enabling for an efficient data transition between source and destination users of the above mentioned simulation scenario, a new routing protocol was designed, implemented and evaluated under controlled simulation conditions. This routing protocol is based on the exchange of AODV-style messages [7] between secondary users, including two major steps (route discovery and route reply). During the route discovery step, a RREQ (route request) message, including TVWS availability of nodes is sent by the source user to acquire a possible route up to the destination user. Once the destination user receives the RREQ message, it is fully aware about the spectrum availability along the route from the source user. The destination user then chooses the optimum routing path, according to a number of performance metrics (e.g. backoff delay, switching delay, queuing delay, number of hops, throughput) and assigns a channel to each secondary user along the route. It has to be noted here, that the evaluation of performance metrics is conducted, by each intermediate node during the routing path of the RREQ message. In the next step, destination user sends back a RREP (route reply) message to the source user that includes information regarding channel assignment so that each node along the route can adjust the channel allocation accordingly. Once this RREP is received by the source user, it initiates useful data transmission.

Figure 3 presents the detailed process of the proposed routing protocol for handling both RREQ and RREP messages. The source user initiates a flow (i.e. New Flow in Figure 3), transmitting a RREQ message to an intermediate node located in a neighbouring location. The intermediate node is updated by Geo-location database about TVWS availability of its neighbouring nodes and determines if it is capable or not to accommodate the incoming flow from source user. If it is capable, it then evaluates the performance metrics, accommodates it and finally forwards it to the next hop or to the destination user, by forwarding the RREQ message. Once the destination user receives RREQ message, it is fully aware of channel availability along the route from the source node. Destination user sends then back a RREP message to the source user. This message contains information regarding channel assignment so that secondary users along the route can adjust the channel allocation accordingly. Once the source user receives the RREP, the routing path has been established and useful data transmission is initiated.

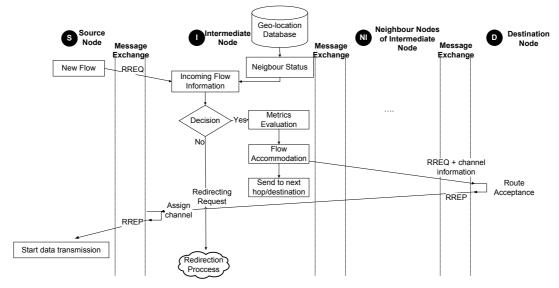


Figure 3: Message exchange process in routing protocol

In the case when the intermediate node is not capable to accommodate the incoming flow (i.e. New Flow in Figure 4), a coordination mechanism (redirection process in Figure 4) is in charge of informing the source user, about the neighboring node, which could possibly act as an alternative intermediate node. In such a case, the intermediate node sends a RREP message to the source user, including redirection information. As soon as the source user receives this message, it broadcasts a redirecting RREQ message to the next possible intermediate node, which is then in charge to decide if it is feasible to accommodate the data flow, evaluate the performance metrics and forward it to the next hop. The proposed routing protocol determines a route only when a source user wishes to send a data flow to a destination user. Routes are maintained as long as they are needed by the source user and the exploitation of sequence numbers in the exchange messages guarantee a loop-free routing process. Furthermore, the proposed routing protocol as a reactive one, creates and maintains routes only if it is necessary, on a demand basis. The routes are maintained in routing tables, where each entry contains information, regarding destination user, next hop, number of hops, destination sequence number, active neighbouring nodes for this route and expiration time of the flow. The number of RREQ messages that a source user can send per second is limited, while each RREQ message carries a time to live (TTL) value that specifies the number of times this message should be re-broadcasted. This value is set to a predefined value at the first transmission and increased during retransmissions, which occur if no replies are received.

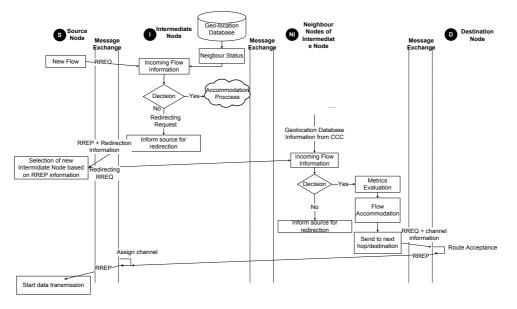


Figure 4: Message exchange process in routing protocol, including redirection

#### 4. Performance Evaluation

Towards verifying the validity of the proposed routing protocol, several experimental tests were conducted, under controlled conditions (i.e. simulations), utilising NS-2 simulator [8]. More specifically, in such scenario intermediate nodes are receiving concurrent data flows, stemming from other secondary users, resulting to increased delays. According to this specific simulation scenario, a number of data flows are contending to pass through the same intermediate node, thus evaluation of delays is crucial regarding the efficient performance of the proposed routing protocol. In this context, a number of delay metrics [9], [10], [11], [12], are evaluated, such as switching delay (D<sub>switching</sub>), medium access delay (D<sub>backoff</sub>) and queuing delay (D<sub>queuing</sub>). Switching delay occurs when a secondary user during the routing path switches from one channel to another, while the medium access delay, namely backoff delay, is based on the MAC access schemes used in a given frequency band. Backoff delay is defined as the time from the moment that a data flow is ready to be transmitted up to the moment the data transmission is successfully initiated. Queuing Delay is based on the output transmission capacity of a secondary user on a given channel. More specifically, queuing delay represents the time needed for a data flow to wait in a queue until it can be processed.

According to the simulation scenario a queuing system was set up, exploiting a M/M/1/K Kendall model [13], utilising an inter-arrival time (i.e. first M of the M/M/1/K

model), as well as an accommodation/serving time (i.e. second M of the M/M/1/K model) following exponential distributions based on the load/service rate (i.e.  $\rho$ ). The system capacity (or number of flows can be served) was set to K = 1, while the service rate  $\rho$  depends on the parameters  $\lambda$  and  $\mu$ .  $\lambda$  denotes the number of data flows, arriving every second and  $\mu$  denotes the number of data flows that are accommodated every second. Load/service rate is equal to  $\lambda/\mu$  and during the simulation test load was varied from 0.05 to 0.45, towards evaluating the node queue under different loads [14]. The formulation of mean queuing delay D<sub>queuing</sub> and losses rate P<sub>block</sub> [15], [16] are depicted below:

$$D_{queuing} = \frac{\rho}{\mu - \lambda} (1) \qquad \qquad D_{block} = \frac{(1 - \rho)\rho^k}{1 - \rho^{\kappa - 1}} (2)$$

Additionally, the evaluation of  $D_{switching}$  and  $D_{backoff}$  [10], [11] is crucial in such simulation scenario. Then, cumulative delay at an intermediate node i is based on them and is computed as follows:

$$ND = \sum_{1}^{l} (D_{switching} + D_{backoff})(3)$$

Finally, end-to-end delay from the source user up to the destination one is computed as the overall sum of  $D_{queuing}$  and ND:

$$D_{End-to-End} = D_{queuing} + ND(4)$$

Based on the metrics defined above the performance evaluation results below represent losses rate (see Figure 5) and mean queuing delay (see Figure 6), for differed service rate values (i.e. load). It can be observed that both losses rate and queuing delay are increasing when service rate is varied from 0.05 up to 0.45, validating the proper operation of intermediate nodes buffers when the M/M/1/K Kendall model is adopted.

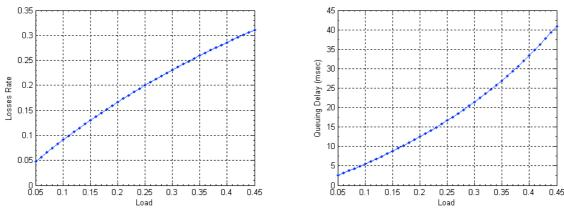


Figure 5: Losses Rate in nodes queues

Figure 6: Queuing Delay in nodes queues

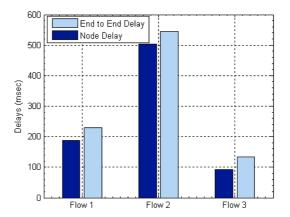


Figure 7: End-to-End Delay and Node Delay of routing protocol

Furthermore, Figure 7 represents end-to-end delay and node delay for three different data flows of the simulation scenario defined above (see Figure 2). It can be observed that end-to-end delay and node delay for data flow 2 is higher in comparison to delays of data flows 1 and 3, since the routing path from  $S_2$  secondary user to  $D_2$  secondary user (see Figure 2), includes a higher number of hops, as well as a redirection process is occurred.

#### 5. Conclusions

This paper discussed spectrum aware routing in an ad-hoc CR network architecture, which can be utilised for TVWS exploitation under the "Spectrum of Commons" regime. It elaborated on the design of a novel routing protocol that coordinates data flows and establishes routing paths among secondary users with heterogeneous spectrum availability. Efficient protocol operation as a matter of maximum-possible routing paths establishments and minimum delays was obtained by a coordination mechanism that was implemented based on a simulation scenario. Towards evaluating the performance of the protocol, a set of experiments was designed and conducted under controlled conditions, where various secondary users were concurrently/simultaneously communicating in ad-hoc connections, accessing the available TVWS. The obtained experimental results verified the validity of the proposed routing protocol towards enabling for an efficient communication between secondary nodes located in areas with different TVWS availability. In this respect, fields for future research include the evaluation of the proposed routing protocol considering additional metrics such as useful throughput, number of hops and route stability. Moreover, several optimization methods will be adopted, towards minimizing delays occurred during the routing path of data flows and maximizing the number of established paths.

#### Acknowledgment

The work presented in this paper is supported by the European Commission, Seventh Framework Programme (FP7), under the project 248560, ICT-COGEU.

## References

- [1] J. Mitola III and G. Q. Maguire, "Cognitive Radio: Making Software Defined Radio More Personal," IEEE Pers. Commun., vol. 6, no. 4, Aug. 1999.
- [2] A. Wyglynski, M. Nekovee, and T. Hou, Eds., Cognitive Radio Communications and Networks: Principles and Practice, Academic Press, 2009.
- [3] R.W. Thomas, L.A. DaSilva, A.B MacKenzie, "Cognitive Networks", IEEE DySPAN, First Symposium on Dynamic Access Networks, Baltimore USA, 8-11 November 2005.
- [4] A. Bourdena, E. Pallis, G. Kormentzas, C. Skianis, G. Mastorakis, "Real-Time TVWS Trading Based on a Centralised CR Network Architecture", in Proc. IEEE Globecom2011, IEEE International Workshop on Recent Advances in Cognitive Communications and Networking, Texas, Houston, USA, 05-09 December, 2011, pp. 994-999.
- [5] The Economics of Spectrum management: A Review, Australian Communication and Media Authority (ACMA), 2007.
- [6] E. Hossain, D. Niyato, Z. Han, "Dynamic spectrum access and management in cognitive radio networks", first ed. Cambridge University Press, 2009.
- [7] Perkins CE, Royer EM, "Ad hoc on-demand distance vector routing". In: Proc. of IEEE workshop on mobile computing systems and applications, New Orleans, LA.
- [8] NS-2 Simulator, http://isi.edu/nsnam/ns/
- [9] H. Ma, L. Zheng, X. Ma, Y. luo, Spectrum aware routing for multi-hop cognitive radio networks with a single transceiver, in: 3rd International Conference on Cognitive Radio Oriented Wireless Networks and Communications, CrownCom 2008, 2008, pp. 1–6, doi: 10.1109/CROWNCOM.2008.4562509.
- [10] G. Cheng, W. Liu, Y. Li, W. Cheng, Spectrum aware on-demand routing in cognitive radio networks, in: 2nd IEEE International Symposium on New Frontiers in Dynamic Spectrum Access Networks, DySPAN 2007, 2007, pp. 571–574, doi: 10.1109/ DYSPAN.2007.80.
- [11] G. Cheng, W. Liu, Y. Li, W. Cheng, Joint on-demand routing and spectrum assignment in cognitive radio networks, in: IEEE International Conference on Communications, ICC '07, 2007, pp. 6499–6503, doi: 10.1109/ICC.2007.1075.
- [12] Z. Yang, G. Cheng, W. Liu, W. Yuan, W. Cheng, Local coordination based routing and spectrum assignment in multi-hop cognitive radio networks, Mobile Networks and Applications 13 (1-2) (2008) 67–81. doi: 10.1007/s11036-008-0025-9.
- [13] Kendall, David G. "Stochastic Processes Occurring in the Theory of Queues and their Analysis by the Method of the Imbedded Markov Chain". Annals of Mathematical Statistics 24 (3): 338–354. doi:10.1214/aoms/1177728975. JSTOR 2236285.
- [14] Van den Berg J, Roijers F, Mandjes M (2006) Performance modeling of a bottleneck node in an IEEE 802.11 Ad-hoc network. In: The 5th International Conference on Ad hoc Networks and Wireless, Ottawa, August 2006
- [15] V. B. Iversen, Teletraffic Engineering Handbook, http://www.tele.dtu.dk/teletraffic/handbook/telehook.pdf
- [16] J.Roberts, Traffic Theory and the Internet, IEEE Communications Magazine, Jan. 2001, pp. 94-99 http://perso.rd.francetelecom.fr/roberts/Pub/Rob01.pdf